# AIG-302 Series

Advanced IIoT gateways with Arm® Cortex™-A7 dual-core 1 GHz processor, Azure IoT Edge software, -40 to 70°C operating temperature



#### **Features and Benefits**

- Supports generic MQTT client to facilitate MQTT connections via built-in device SDKs tailored for Azure cloud integration
- Supports Modbus RTU/ASCII/TCP client
- Supports Modbus TCP server
- Supports Azure IoT Edge
- Built-in network traffic monitoring and diagnostic tool for easy troubleshooting
- Provides robust OTA function to prevent system failure during software upgrades
- Equipped with secure boot to prevent malicious software-injection attacks
- -40 to 70°C operating temperature range
- LTE Cat. 4 US, EU, and APAC models available

#### **Certifications**





# Introduction

The AIG-302 Series advanced IIoT gateways connect Modbus RTU/ASCII/TCP devices to platforms such as Azure cloud and MQTT. The gateways support the Modbus TCP server mode, enabling simultaneous transmission of data to cloud platforms and your local SCADA system.

### **Boost Edge Computing Capabilities With Azure IoT Edge**

AIG-302 supports Azure IoT Edge to bring in a multitude of benefits, including edge computing capabilities, reduced bandwidth costs, flexibility and scalability, seamless integration with Azure services, and ease of management and update. Specifically, with the AIG-302 processing data locally, it not only offers rapid responses and low latency but also effectively reduces network bandwidth usage, thereby cutting costs. Additionally, the modular design of the AIG-302 and Azure IoT Edge support make your system both flexible and easily expandable. At the same time, its seamless integration with Azure cloud services allows you to effortlessly extend cloud capabilities to edge devices.

### **Built-in Ready-to-use Data Preprocessing Functions, No Coding Required**

Energy Management Systems collect energy data such as average power generation and energy efficiency. This data is then used to display onsite conditions, observe the energy trend, and optimize energy usage. Most energy management systems require meaningful data and hence edge gateways are expected to preprocess data collected at field sites before transfer to cloud applications. Some applications may require certain actions to be performed within a short time frame on the preprocessed data. AIG-302 ready-to-run IIoT gateways come with value-added functions and an intuitive UI that simplify data preprocessing and distributed device management to just a few clicks.

### **Secure Remote Access Reduces Maintenance Costs**

The AIG-302 comes with powerful troubleshooting tools to diagnose issues with protocol statuses and capture and analyze traffic packets, enabling engineers to identify the root cause of issues and quickly bring the operation back to normal. Moreover, AIG-302 provides secure remote access allowing maintenance engineers to fix issues remotely, saving time and effort as well as reducing the downtime in energy management systems. External connections can be encrypted using OpenVPN or TLS, ensuring secure communication.

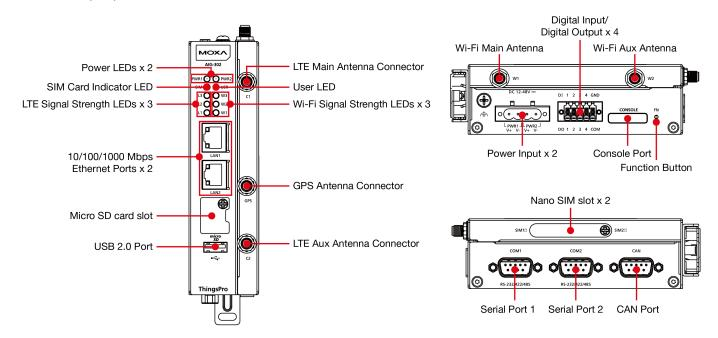
#### **Security Dashboard Optimized for Detecting Security Issues**

A security dashboard utilizes device scans to identify potential cybersecurity threats from multiple angles, such as during account settings management, application networking, application resource usage monitoring, product certificates deployment, service settings modifications, and system status checks. Upon detecting threats, a mitigation plan is recommended to resolve issues.

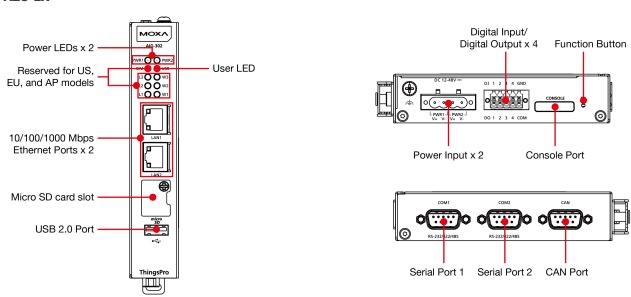


## **Appearance**

## AIG-302-T US, EU, AP Models



#### AIG-302-T-AZU-LX



# **Specifications**

Computer

Compator	
CPU	Armv7 Cortex-A7 dual-core 1 GHz
DRAM	2 GB DDR3L
Storage Pre-installed	32 GB eMMC
Pre-installed OS	Moxa Industrial Linux (Debian 11, kernel 5.10.x)
No. of Tags Supported	3000

## Computer Interface

TPM	TPM v2.0
USB 2.0	USB 2.0 hosts x 1, type-A connectors



Wi-Fi Antenna Connector	RP-SMA x 2 (excluding AIG-302-T-AZU-LX)
Cellular Antenna Connector	SMA x 2 (excluding AIG-302-T-AZU-LX)
GPS Antenna Connector	SMA x 1 (excluding AIG-302-T-AZU-LX)
Expansion Slots	mPCle slots x 1 (excluding AIG-302-T-AZU-LX)
Buttons	Reset button Reset to factory default
Digital Input	Dis x 4
Digital Output	DOs x 4
Number of SIMs	2
SIM Format	Nano (excluding AIG-302-T-AZU-LX)
Ethernet Interface	
Magnetic Isolation Protection	1.5 kV (built-in)
10/100/1000BaseT(X) Ports (RJ45 connector)	2
Ethernet Software Features	
Industrial Protocols	Modbus TCP Client/Server Generic MQTT Azure IoT Device Azure IoT Edge
Configuration Options	Web Console (HTTP/HTTPS) AIG QuickON
Time Management	NTP Server/Client GPS
Security	OpenVPN Client, SSH HTTPS/SSL TLS Firewall
Serial Interface	
Console Port	1 x 4-pin header
No. of Ports	2
Connector	DB9 male
Baudrate	300 bps to 921.6 kbps
Data Bits	7,8
Flow Control	ADDC (automatic data direction control) for RS-485, RTS/CTS, XON/XOFF
Parity	None, Even, Odd, Space, Mark



Serial Signals	
RS-232	TxD, RxD, RTS, CTS, DTR, DSR, DCD, GND
RS-422	Tx+, Tx-, Rx+, Rx-, GND
RS-485-2w	Data+, Data-, GND
Serial Software Features	
Industrial Protocols	Modbus RTU/ASCII Master
CAN Interface	
No. of Ports	1
Connector	DB9 male
Baudrate	10 to 1000 kbps
Industrial Protocols	CAN 2.0A CAN 2.0B
Signals	CAN_H, CAN_L, CAN_GND, CAN_SHLD, CAN_V+, GND
Isolation	2 kV (built-in)
Digital Inputs	
Connector	Spring-type Euroblock terminal
Sensor Type	Wet contact (NPN) Dry contact
Dry Contact	Off: open On: short to GND
Wet Contact (DI to COM)	On: 10 to 30 VDC Off: 0 to 3 VDC
Isolation	3K VDC
Digital Outputs	
Connector	Spring-type Euroblock terminal
Current Rating	200 mA per channel
I/O Type	Sink
Voltage	24 VDC nominal, open collector to 30 VDC
Cellular Interface	
Cellular Standards	LTE Cat. 4
Band Options (US)	LTE Band 2 (1900 MHz) / LTE Band 4 (1700 MHz) / LTE Band 5 (850 MHz) / LTE Band 12 (700 MHz) / LTE Band 13 (700 MHz) / LTE Band 14 (700 MHz) / LTE Band 66 (1700 MHz) / LTE Band 71 (600 MHz) UMTS/HSPA 850 MHz / 1900 MHz Carrier Approval: Verizon, AT&T
Band Options (EU)	LTE Band 1 (2100 MHz) / LTE Band 3 (1800 MHz) / LTE Band 7 (2600 MHz) / LTE Band 8 (900 MHz) / LTE Band 20 (800 MHz) UMTS/HSPA 900 MHz / 1800 MHz / 2100 MHz
Band Option (APAC)	LTE Band 1 (2100 MHz) / LTE Band 3 (1800 MHz) / LTE Band 5 (850 MHz) / LTE Band 8 (900 MHz) / LTE Band 28 (700 MHz) UMTS/HSPA 850 MHz / 900 MHz / 2100 MHz



GPS Interface	
Receiver Types	GPS/GLONASS/BeiDou/Galileo/QZSS
Accuracy	2.0 m
Acquisition	-147 dBm
Sensitivity	Cold starts: -145 dBm Tracking: -160 dBm
LED Indicators	
System	Power x 2 User x 1 SIM card indicator x 1
LAN	2 per port (10/100/1000 Mbps)
Wireless Signal Strength	Cellular/Wi-Fi x 6
Azure IoT Edge	
Versions Supported	v1.4.20
Authentication Methods	Manual / Connection String DPS / Symmetric Encryption DPS / X.509 Certificate DPS / TPM
Azure Direct Methods	Reboot Software Upgrade Remote API Invocation
Azure Module Twin	Device Configuration
Moxa Functions	Custom Payload Message Group
Generic MQTT Client	
Versions Supported	v3.1.1 v3.1
QoS Levels	0, 1, 2
Authentication Methods	Username and password
Secure Transmission	TLS 1.0 TLS 1.1 TLS 1.2
Native Capabilities	Keep Alive Retain Message Clean Session Will and Testament
Moxa Functions	Store and Forward Custom Payload Remote API Invocation



Azure IoT Device	
Connection Protocols Supported	MQTT MQTT over WebSockets AMQP AMQP over WebSockets
Authentication Methods	Symmetric Key X.509 Certificate
Azure Direct Methods	Reboot Software Upgrade Remote API Invocation
AWS IoT Core	
QoS Levels	0,1
Authentication Methods	X.509 Certificate Private Key Trusted Root CA
Native Capabilities	Keep Alive
Moxa Functions	Store and Forward Custom Payload
Commands Invokable Via Jobs	Reboot Software Upgrade Remote API Invocation
Modbus RTU/ASCII	
Mode	Client
Functions Supported	1, 2, 3, 4, 5, 6, 15, 16, 23
Max. No. of Commands	256 per port
Max. No of Connected Devices	62
Modbus TCP	
Mode	Client/Server
Functions Supported	1, 2, 3, 4, 5, 6, 15, 16, 23
Max. No. of Server Connections	64
Max. No. of Client Connections	4
Max. No. of Commands	3000
Power Parameters	
No. of Power Inputs	Redundant dual inputs
Input Voltage	12 to 48 VDC
Power Connector	4-pin terminal block
Power Consumption	12 W
Input Current	1 A @ 12 VDC
Reliability	



Automatic Reboot Trigger

External WDT (watchdog timer)

# Physical Characteristics

Physical Characteristics		
Housing	Metal SECC	
Installation	DIN-rail mounting Wall mounting (with optional kit)	
IP Rating	IP30	
Weight	AIG-302-T-AZU-LX: 560 g (1.23 lb) All other models: 750 g (1.65 lb)	
Dimensions	AIG-302-T-AZU-LX: 141.5 x 120 x 27 mm (5.7 x 4.72 x 1.06 in) All other models: 141.5 x 120 x 39 mm (5.7 x 4.72 x 1.54 in)	
Environmental Limits		
Operating Temperature	AIG-302-T-AZU-LX: -40 to 85°C (-40 to 185°F) All other models: -40 to 70°C (-40 to 158°F))	
Storage Temperature (package included)	-40 to 85°C (-40 to 185°F)	
Ambient Relative Humidity	5 to 95% (non-condensing)	
Shock	IEC 60068-2-27	
Vibration	2 Grms @ IEC 60068-2-64, random wave, 5 to 500 Hz, 1 hr per axis (without USB devices attached)	
Standards and Certifications		
EMC	EN 55032/35 EN 61000-6-2/-6-4	
ЕМІ	CISPR 32, FCC Part 15B Class A	
EMS	IEC 61000-4-2 ESD: Contact: 4 kV; Air: 8 kV IEC 61000-4-3 RS: 80 MHz to 1 GHz: 10 V/m IEC 61000-4-4 EFT: Power: 2 kV; Signal: 1 kV IEC 61000-4-5 Surge: Power: 1 kV; Signal: 1 kV IEC 61000-4-6 CS: 10 V IEC 61000-4-8 PFMF	
Safety	UL 62368-1 EN 62368-1	
Radio	NCC KC RCM	
Carrier Approvals	AT&T Verizon PTCRB	
RED	EN 301 489-1/19/52 EN 301 908-1 EN 303 413 EN 62311	
Green Product	RoHS, CRoHS, WEEE	
Hazardous Locations	Class I Division 2, ATEX	
MTBF		
Time	AIG-302-T-AZU-LX: 1,772,745 All other models: 1,403,998	
Standards	Telcordia (Bellcore) Standard TR/SR	



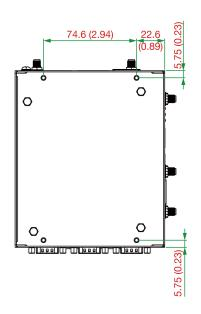
## Warranty

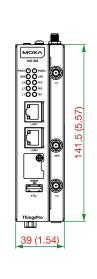
Warranty Period	5 years
Details	See www.moxa.com/warranty
Package Contents	
Device	1 x AIG-302 Series advanced IIoT gateway
Cable	1 x terminal block to power jack converter
Installation Kit	1 x DIN-rail kit
Documentation	1 x quick installation guide 1 x warranty card

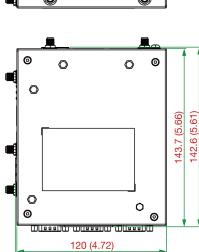
## **Dimensions**

## AIG-302 US, EU, and AP Models

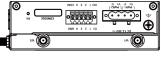
Unit: mm (inch)

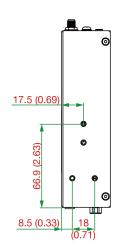






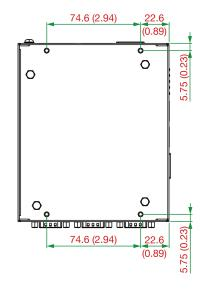


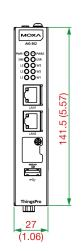




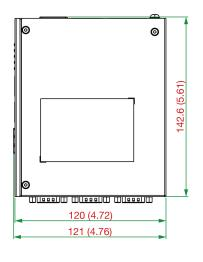
#### AIG-302-T-AZU-LX

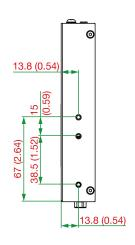
Unit: mm (inch)













# **Ordering Information**

Model Name	mPCle Slot 1 for LTE Module	mPCle Slot 2 for Wi-Fi Module	Operating Temperature
AIG-302-T-AZU-LX	-	-	-40 to 85°C
AIG-302-T-US-AZU-LX	US region LTE module preinstalled	Reserved	-40 to 70°C
AIG-302-T-EU-AZU-LX	Europe region LTE module preinstalled	Reserved	-40 to 70°C
AIG-302-T-AP-AZU-LX	APAC region LTE module preinstalled	Reserved	-40 to 70°C

# **Accessories (sold separately)**

## **Power Wiring**

CBL-PJTB-10	Non-locking barrel plug to bare-wire cable
Mini DB9F-to-TB	DB9 female to terminal block connector
Cables	
CBL-F9DPF1x4-BK-100	Console cable with 4-pin connector, 1 m
Wi-Fi Wireless Modules	
UC-8200-WLAN22-AC	Wireless package for UC-8200 V2.0 or later with Wi-Fi module, 2 screws, 2 spacers, 1 heat sink, 1 pad

#### **Antennas**

ANT-LTEUS-ASM-01	GSM/GPRS/EDGE/UMTS/HSPA/LTE, 1 dBi, omnidirectional rubber-duck antenna
ANT-LTE-ASM-04 BK	704 to 960/1710 to 2620 MHz, LTE omnidirectional stick antenna, 4.5 dBi
ANT-LTE-OSM-03-3m BK	700-2700 MHz, multiband antenna, specifically designed for 2G, 3G, and 4G applications, 3 m cable
ANT-LTE-ASM-05 BK	704-960/1710-2620 MHz, LTE stick antenna, 5 dBi
ANT-LTE-OSM-06-3m BK MIMO	Multiband antenna with screw-fastened mounting option for 700-2700/2400-2500/5150-5850 MHz frequencies

ANT-WDB-ARM-0202	2 dBi at 2.4 GHz or 2 dBi at 5 GHz, RP-SMA (male), dual-band, omnidirectional antenna
ANT-GPS-OSM-03-3m BK	3 dBi at 1575.42 MHz, SMA (male), omnidirectional magnetic-base passive GPS antenna, 3 m cable
ANT-GPS-OSM-05-3M	26 dBi at 1575.42 MHz, SMA (male), omnidirectional active GPS antenna, 3 m cable

## **Wall-Mounting Kits**

UC-8200 Wall-mounting Kit	Wall-mounting kit for UC-8200 with 4 M3 screws

© Moxa Inc. All rights reserved. Updated Jul 26, 2024.

This document and any portion thereof may not be reproduced or used in any manner whatsoever without the express written permission of Moxa Inc. Product specifications subject to change without notice. Visit our website for the most up-to-date product information.

