

Speed · Security · Stability · Simplicity

# **ER805 Edge Router**

**⋅ 5G ⋅ SD-WAN ⋅ Cloud-Managed** 



The InHand ER805 is a versatile networking solution that connects stores and offices to the network through a wide range of 5G/4G cellular or wired broadband to ensure uninterrupted store operations and productivity. Equipped with gigabit Ethernet and gigabit Wi-Fi LAN access, ER805 can support network access to various digital terminals and offer them excellent network performance and high availability. Organizations across multiple industries can rely on the ER805 to deliver secure interconnectivity between branches with SD-WAN technology.







### **Features and Advantages**

## **Plug & Play Multifunctional**

The ER805 edge router provides wired, cellular, and Wi-Fi networking methods, ensuring fast network access and high availability with multiple link-switching strategies.



#### **SD-WAN Boosts Fast Branch** Interconnection

ER805 combined with InCloud Manager can quickly build SD-WAN networking to realize branch interconnection, offering you more flexibility and cost efficiency compared to traditional methods.

#### Convenient Cellular Access with High-speed 5G

ER805 supports global operator 5G access and both SA and NSA networking modes. With 2Gbps downlink speed, ER805 eliminates business constraints and brings you a high bandwidth and low latency network.



#### **Outstanding Reliability**

With automatic failover and load balancing, you can easily build redundancy and backup systems to minimize single points of failure for seamless service continuity and minimal downtime.

#### Comprehensive Security **Protection**

ER805 helps you gain insights into encrypted traffic with multiple security policies like firewalls, threat identification, and intrusion detection, proactively preventing unpredictable attacks.



#### Centralized Management for **Visualized Insights**

The solution helps you monitor WAN, access, and applications with end-to-end visibility all in InCloud Manager for valuable insights to optimize the network and identify areas for improvement.





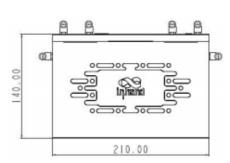


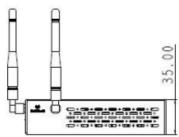
Visualized Monitor

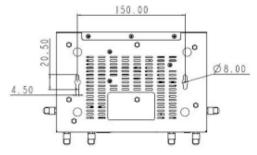


Zero-touch Deployment

### **Dimensions (mm)**







Dimensions: 210 \* 140 \* 35 (mm)

## Product Specifications

pecifications				
600Mbps				
100Mbps				
100-150				
512 MB				
8 GB				
Interfaces				
5G SA Su-b 6 DL:4.2Gbps UL:450Mbps 5G NSA Sub-6 DL:5.0Gbps UL:650Mbps LTE DL:2.0Gbps UL:200Mbps				
5*10/100/1000Mbps Ethernet, Supports WAN/LAN switching and dual WAN				
Pinhole reset button				
Dual-NANO SIM				
4G: SMA x2; Wi-Fi: RP-SMA x 2 5G: SMA x4; Wi-Fi: RP-SMA x 2				
Wi-Fi 802.11a/b/g/n/ac				
1200 Mbps				
2.4GHz:17dBm 5GHz:17dBm				
≤5 dBi				
2A@12V				
≤24W				
-40 ~ 85℃				
5 ~ 95% (non-condensing)				
-20 ~ 70℃				
IP30				
Power, Network, Signal, Wi-Fi				
level 2				
210 * 140 * 35(mm)				
1.06 kg				
Bracket mount, wall mount				

ER805 Software	Features			
Cloud Managem	ent			
InCloud Manager	Unified device access Zero-touch remote deployment Bulk remote upgrades Configuration deployment SD-WAN networking Connector remote maintenance Two-factor authentication			
Visualization				
Dashboard	Device connectivity status Traffic statistics Cellular signal statistics Interface status Client statistics and analysis			
Uplink Managen	nent			
Network Access	5G/4G, wired, Wi-Fi			
Dialing Services	PPPoE, cellular automatic redial, dual SIM switching, APN configuration			
Intelligent Links	Real-time link detection			
Network Functions				
IP Protocols	IPv4,IPv6			
Network Protocols	VLAN,DHCP ( Server/Client ) , DHCP Snooping DNS, URL Filtering, DDNS, Fixed Address allocation, IP Passthrough, STP, ARP, ICMP			
VPN	IPsec VPN, L2TP VPN, VXLAN, GRE*, Oper VPN*			
SD-WAN	Support SD-WAN networking			
Routing	Static routing, OSPF*, BGP*			
Wi-Fi	Supports multiple SSID modes SSID VLAN attributes SSID hiding, guest mode, and custom splash portal Encryption methods: WPA, WPA2, WPA- PSK, WPA2-PSK			
Security				
Firewall	3L inbound/outbound rules Port forwarding SNAT, DNAT Remote access control Black and white list filtering Domain filtering Portal authentication 802.1 X			
Reliability				
Traffic Shaping	QoS based on link, IP, and protocol			
Upgrades	Supports scheduled upgrades			
Logs	Supports runtime logs, diagnostic logs			
Events	Supports user logins, connection disconnects, device reboots, and other operational events			
Alarms	Supports local email alarms on the device Supports platform SMS and email alarms			
Diagnostic Tools	ICMP, packet capture, tracert			



### Ordering Guide

Model	Model code: ER805- <wmnn>-<wlan na=""> <wmnn>: Cellular Type &amp; Module</wmnn></wlan></wmnn>	<wlan na="">: Wi-Fi</wlan>
ER805-NRQ2- <wlan na=""></wlan>	China, 5G 5G NR NSA n41/n78/n79 5G NR SA n1/n28*/n41/n77/n78/n79 LTE-FDD B1/B2/B3/B5/B7/B8/B20/B28 LTE-TDD B34/B38/B39/B40/B41 WCDMA B1/B2/B5/B8	WLAN: Wi-Fi <na>: no Wi-Fi</na>
ER805-NRQ3- <wlan na=""></wlan>	North America, 5G 5G NR nl/n2/n3/n5/n7/n8/n12/n20/n25/n28/n38/n40/n41/n48*/n66/n71/n77/n78/n79 LTE-FDD BI/B2/B3/B4/B5/B7/B8/B12(B17)/B13/B14/B18/B19/B20/B25/B26/B28/B29/B30/B32/B66/B71 LTE-TDD B34/B838/B39/B440/B41/B42/B43/B48 WCDMA B1/B2/B3/B4/B5/B6/B8/B19	WLAN: Wi-Fi <na>: no Wi-Fi</na>
ER805-LQ20- <wlan na=""></wlan>	China, CAT4 LTE-FDD B1/B3/B5/B8 LTE-TDD B34/B38/B39/B40/B41 TD-SCDMA B34/B39 WCDMA B1/B8 CDMA BC0 GSM 900/1800MHz	WLAN: Wi-Fi <na>: no Wi-Fi</na>
ER805-FQ39- <wlan na=""></wlan>	North America, CAT6 LTE-FDD B2/B4/B5/B7/B12/B13/B25/B26/B29/B30/B66 WCDMA B2/B4/B5	WLAN: Wi-Fi <na>: no Wi-Fi</na>
ER805-FQ58- <wlan na=""></wlan>	EU&APAC, CAT4 LTE-FDD B1/B3/B7/B8/B20/B28A LTE-TDD B38/B40/B41 WCDMA B1/B8	WLAN: Wi-Fi <na>: no Wi-Fi</na>
ER805-FQ78- <wlan na=""></wlan>	Australia, CAT4 LTE-FDD B1/B3/B7/B8/B20/B28A LTE-TDD B38/B40/B41 WCDMA B1/B8	WLAN: Wi-Fi <na>: no Wi-Fi</na>
ER805-EN00- <wlan na=""></wlan>	No Module	WLAN: Wi-Fi <na>: no Wi-Fi</na>

#### **About Us**

InHand Networks is a leading IoT solutions provider founded in 2001, dedicated to driving digital transformation across industries and empowering customers to unlock their full potential and achieve accelerated growth.

We specialize in delivering industrial-grade connectivity solutions for diverse sectors, such as enterprise networks, industrial and building IoT, digital energy, smart commerce, and mobility. Our comprehensive product portfolio and services cater to various applications worldwide, including smart manufacturing, smart grid, intelligent transportation, smart retail, etc. With a global footprint spanning over 60 countries, we serve customers in China, the United States, France, Germany, the United Kingdom, Italy, and beyond.



43671 Trade Center Place, Suite 100, Dulles, VA 20166, USA T: +1 (703) 348-2988 E: info@inhand.com www.inhand.com